Appleby Blue



Age-friendly social housing in the heart of inner-city London









Historic Southwark

Investment Properties



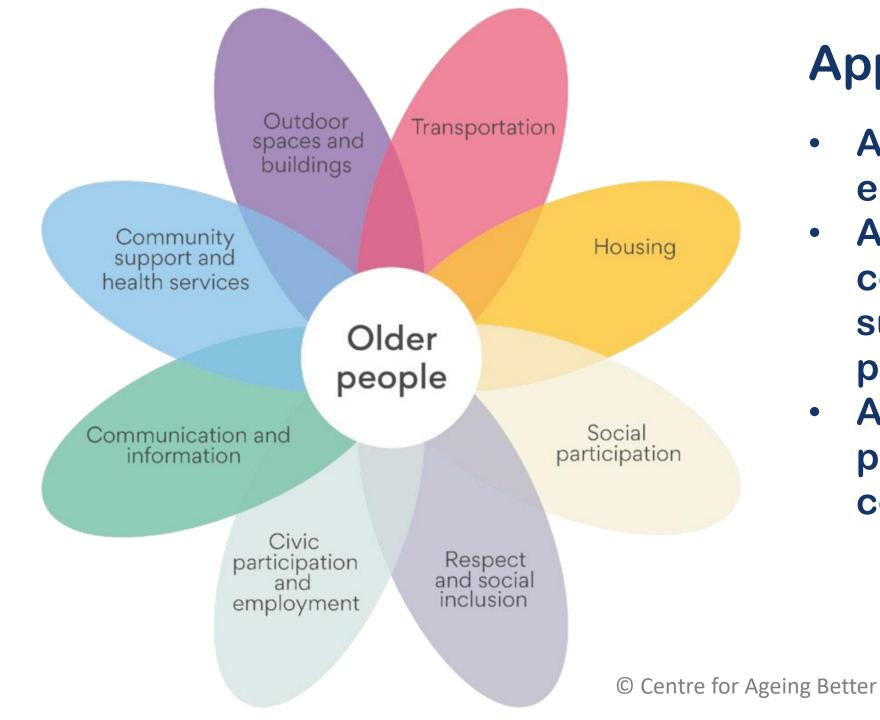
Community Investment





Research & Influence

Almshouses



Appleby Blue

- Age-friendly built environment
- Age-friendly with community and support services provision
- Age-friendly in our partnerships and collaborations





Appleby Blue: Age-friendly built environment

Outdoor spaces and buildings:

Appleby Blue

- Provide good quality sheltered housing in city centre
- Not a "retreat" passersby can see • vibrancy of older person lives
- Thresholds of sociability available for residents
- Benefits of green spaces & gardening



Transportation

and

port an

services



Housing

Appleby Blue: Age-friendly with community and support services provision

Community support and health services:

Resident Support Model

- Benefit guidance
- Liaison between social services, hospital discharge and care packages
- Outcomes Star



Appleby Blue: Age-friendly with community and support services provision



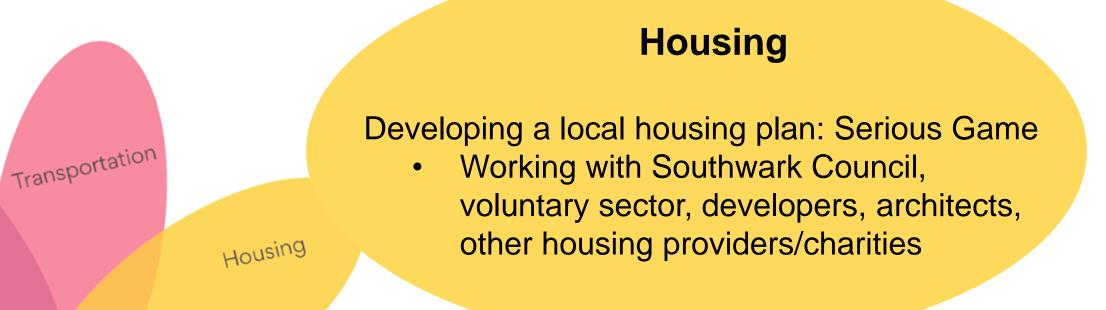
Social participation

Appleby Blue Community Kitchen and Centre

- Established relationships with charities and organisations in Southwark
- Intergenerational activities
- Research projects



Appleby Blue: Age-friendly in our partnerships and collaborations



socialudo

UNIVERSITY of **STIRLING**

scie

appleby

United



Social

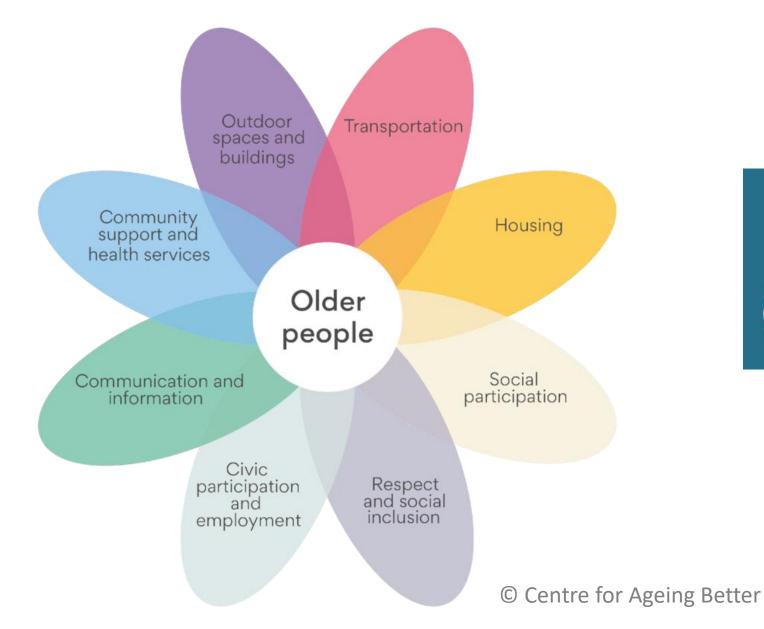
ation and ation

utdoor

S


aces and ouildings

Appleby Blue: Age-friendly in our partnerships and collaborations









Appleby Blue

- Age-friendly built environment
- Age-friendly with community and support services provision
- Age-friendly in our partnerships and collaborations



Thank You

Get in touch

Alison Benzimra Head of Research and Influence abenzimra@ustsc.org.uk

