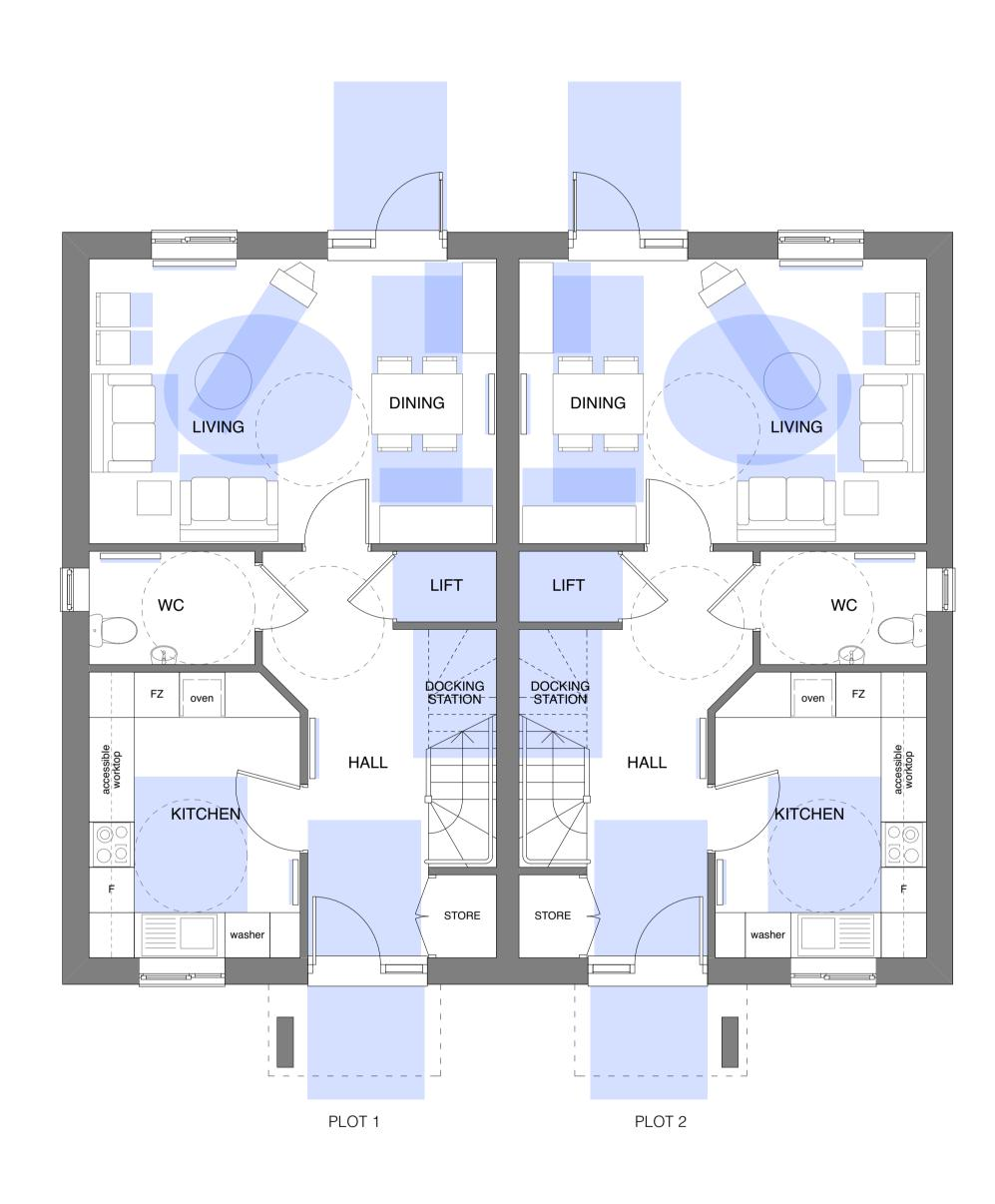
All works to be carried out in accordance with relevant British and European Standards and Codes of Practice. All construction products to bear CE mark and be used in accordance with manufacturer's recommendations and applicable BBA certificates. Any conflicts to be notified to architect at earliest opportunity.

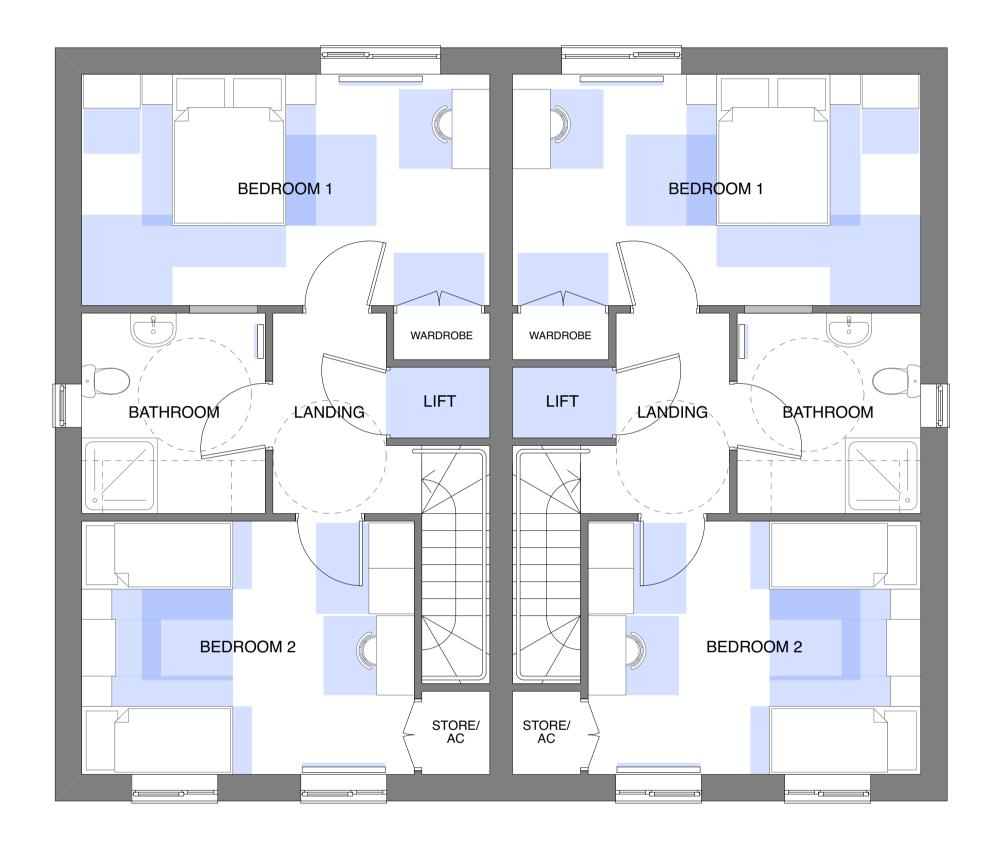
This drawing to be read in conjunction with all relevant Architect's and other Specialist's drawings, details and specifications.



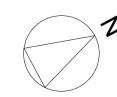
GROUND FLOOR PLAN

2no. Two Bedroom Houses

Designed to meet the requirements of the Wheelchair Housing Design Guide (Second Edition), Habinteg Housing Association, 2006. Subject to detailed specification.



PLOT 1 PLOT 2



When reproduced correctly at 1:1 this scale should be accurate in millimetres

Significant risks are not necessarily those that involve the greatest risks.

Significant risks are not necessarily those that involve the greatest risks, but those, including health risks that are:

a) not likely to be obvious to a competent contractor or other designers;

b) unusual; or
c) likely to be difficult to manage effectively.

Significant Health and Safety Risks:

- Locate and mark buried services prior to commencement.



Client	Heantun Housing		
Project	Wolverhampton Wheelchair Housing		
Drawing Title Proposed Floor Plans Plots 1 and 2			
Drawing A	.1	Drawn: MJA 19.12.2014	Drawing PLANNING
Drawing 1	:50	Checked:	Drawing Number and Revision:
pdf	plt dwg	Approved For Issue:	2013/K573/W022(A)

2 St Oswald's Road Worcester WR1 1HZ t: 01905 612864 f: 01905 610011 mail@djdgroup.co.uk www.djdgroup.co.uk/architects/

DO NOT SCALE.
DIMENSIONS TO BE CHECKED ON SITE.
THIS DRAWING IS COPYRIGHT AND MAY
NOT BE REPRODUCED WITHOUT
WRITTEN CONSENT.

A 08.01.2015 Unit layouts handed to allow windows to bathrooms as requested by client. MJA

Revisions