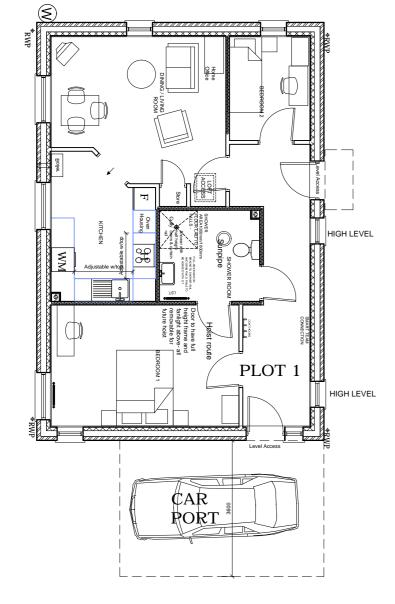
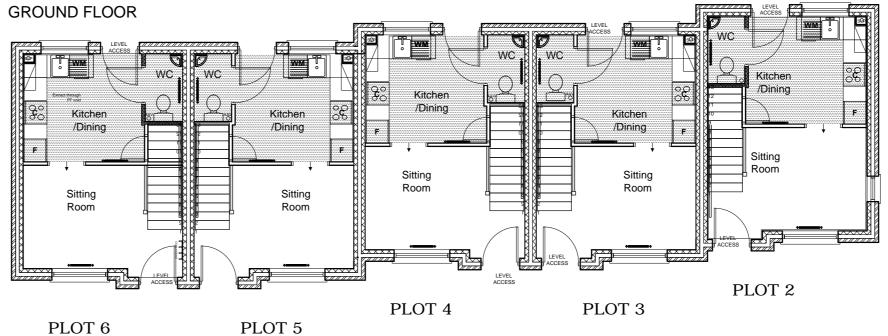


WHEELCHAIR **BUNGALOW PLOT 1** SCALE 1:100

HOUSES PLOTS 2 - 6 SCALE 1:100





FIRST FLOOR

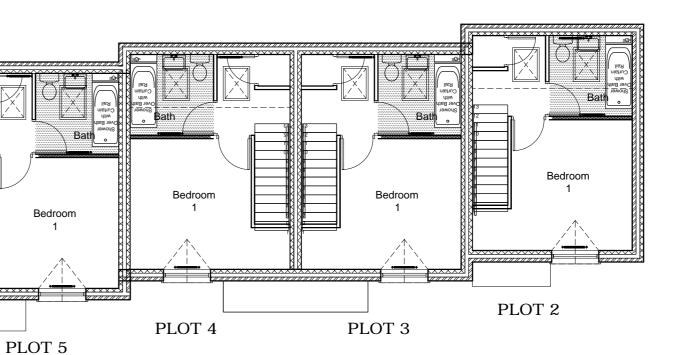
Bedroom

PLOT 6

~ ~ ~ ~ ~ ~ ~ ~ ~ ** ** ~ ~ ~ ~ ~ ~ ~ ~ ~ ~ ~ ~ **

HOUSES ARE DESIGNED TO HAVE LOWERED EAVES REDUCING THEIR OVERALL IMPACT ON THE NEIGHBOURING PROPERTIES. BATHROOM AND LANDINGS TO HAVE VELUX

ROOFLIGHTS, DORMER TO FRONT IF AGREED WITH PLANNING DEPT.



REV C 25.11.13 FLATS OMITTED. NEW 1BSP HOUSE TYPES ADDED. REV B SH 24.10.13 PLANS COMPLETELY REVISED REV A SH 21.10.13 REVISED PLOTS 1 & 2 FOR TURNING HEAD

Revisio	on / Date / No	otes		
P	elha	m Þ	rchit	ects
Architecture		Procurement		Sustainability
Tel: 080			Rise, Nottingham NG5 mail: info@pelhamare	
STAGE	FEASIBLITY	PLANNING	CONSTRUCTION	AS BUILT
				STIL
DRAWING N	UMBER	2175/P		
SCALE	1:100 @ A	-	20/09/	13
DWP		c	CHECKED BY	
CAD REFER		02175\3. I	PLANNING	
This drawi			ist be checked and verified on situ se other than that for which it is is Architects.	