Edition 2: May 2015



## floorplans





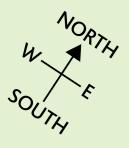




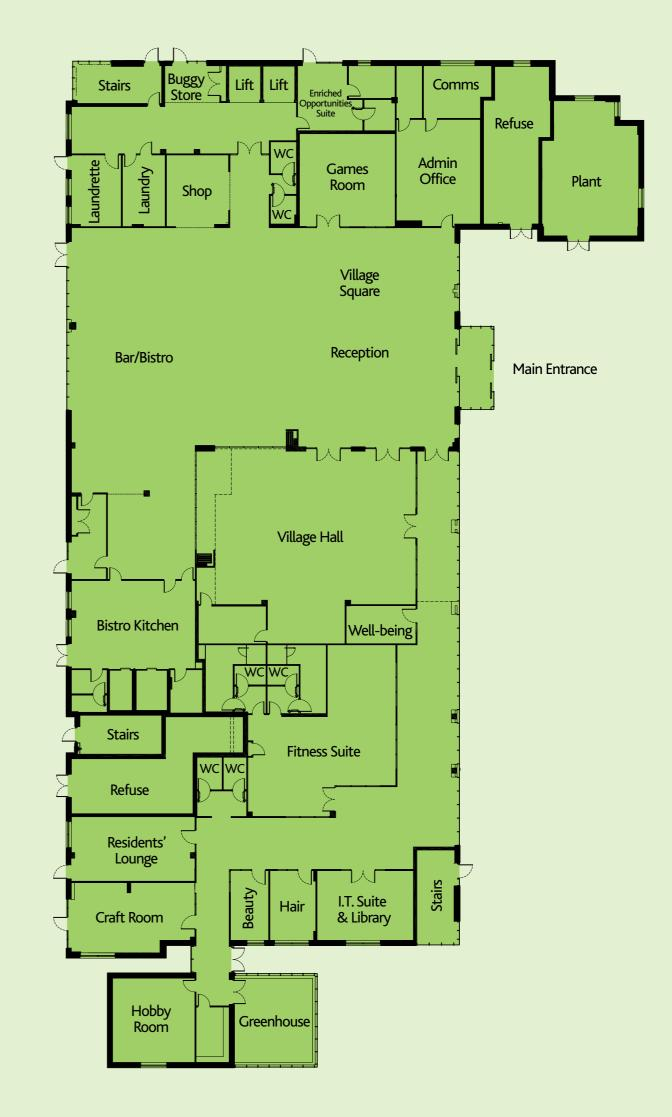
### The Village Centre is the hub of Village life.

#### Village Facts

- 262 apartments
- 95 for outright sale
- 115 for shared ownership
- 52 for rent
- 103 one bedroom
- 159 two bedroom
- 92 car parking spaces with an additional 50 in the multi storey car park
- A Village Centre with a wealth of health and leisure facilities



Apartments are to Code for Sustainable Homes level 3 Secured by Design • www.securedbydesign.com **The standard for safety and security** Rated 'Very Good' by BREEAM • www.breeam.org **Measure of best practice in environmental design and management in new build** 



#### *typical one bedroom apartment*

Gross Internal Area: 54.1m² (582.2ft²) typical

One bedroom apartments range from 54 - 56m<sup>2</sup>



# *typical two bedroom apartment*

Gross Internal Area: 64.8m² (697.5ft²) typical

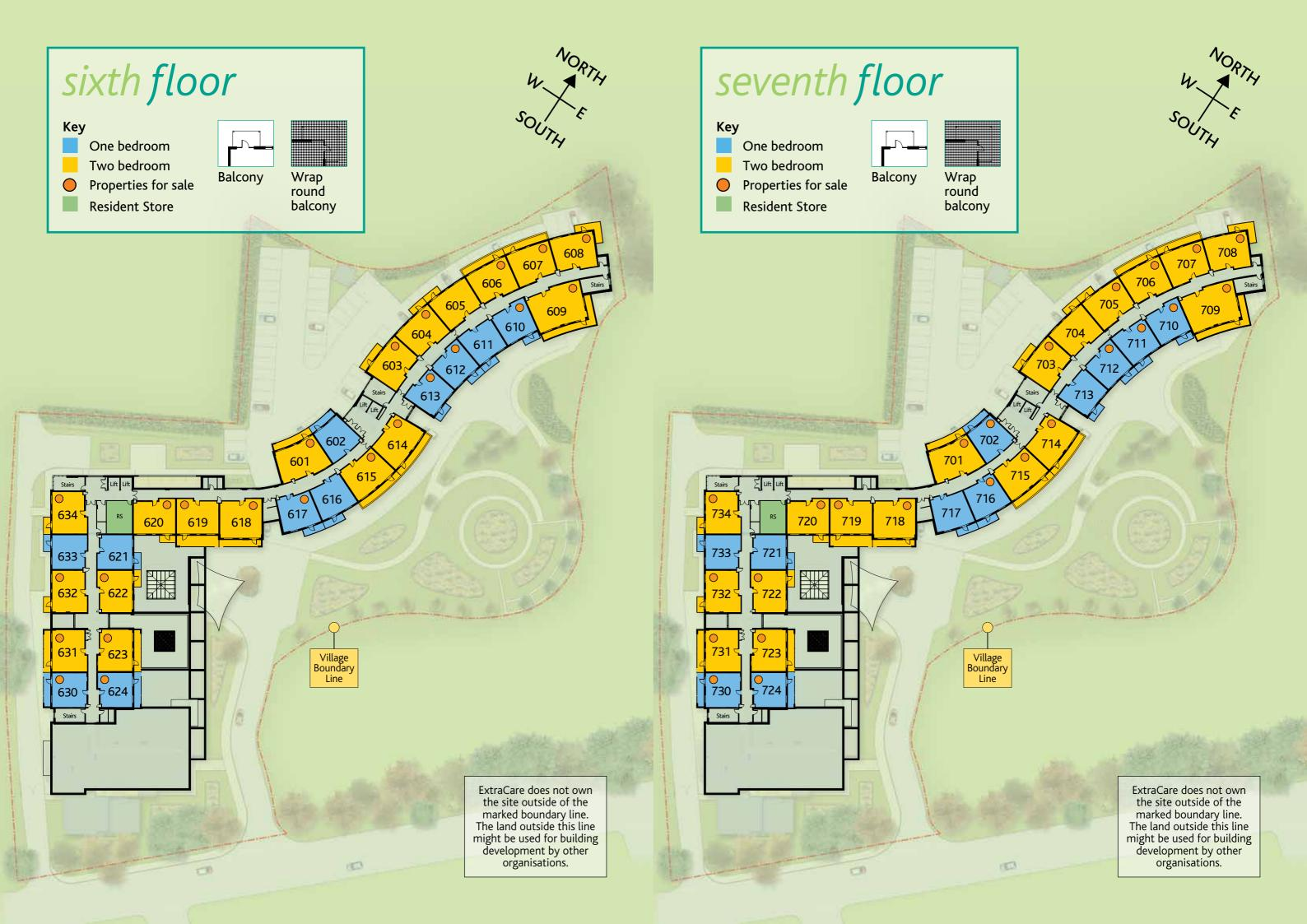
Two bedroom apartments range from 65 - 97m<sup>2</sup>

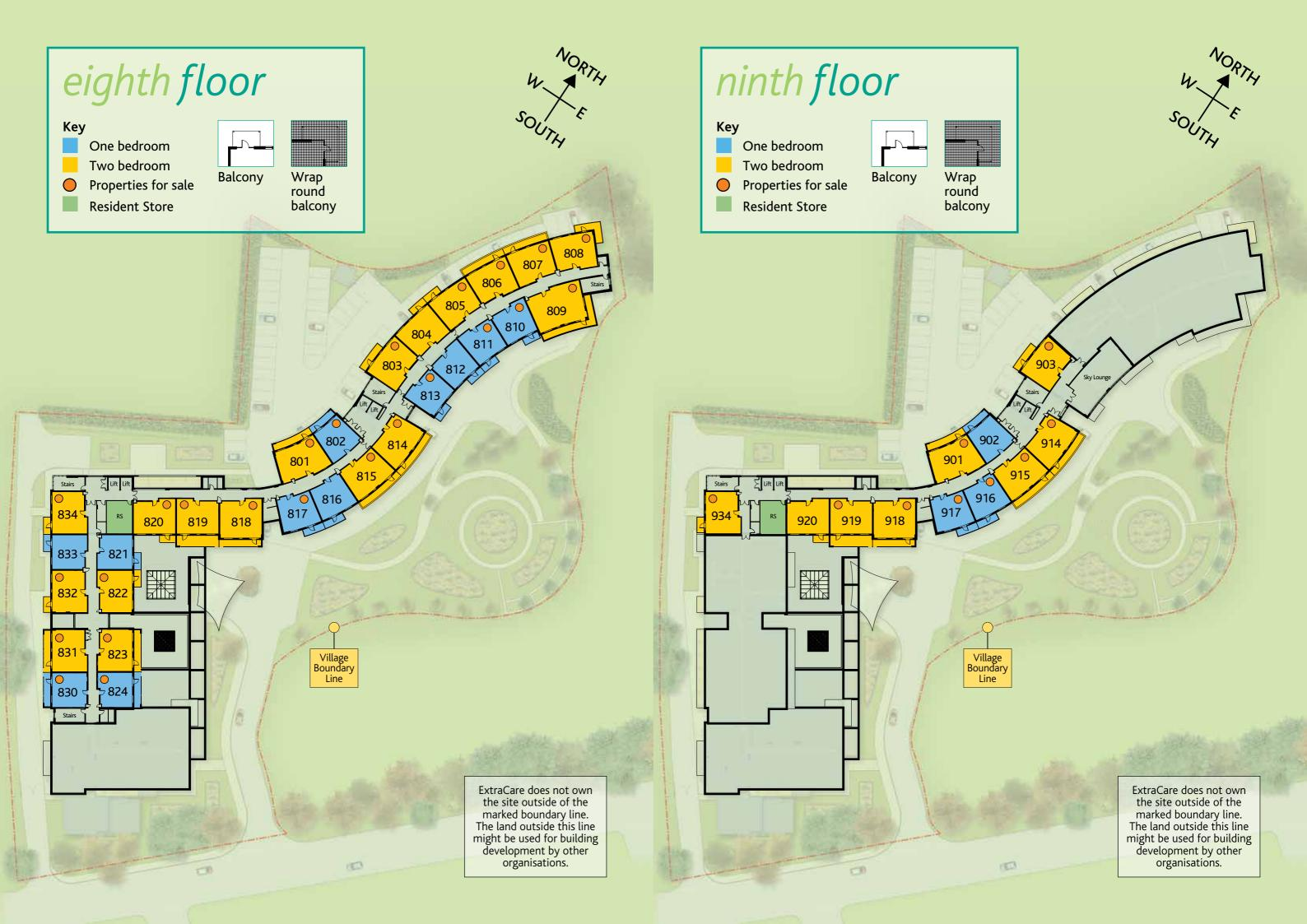




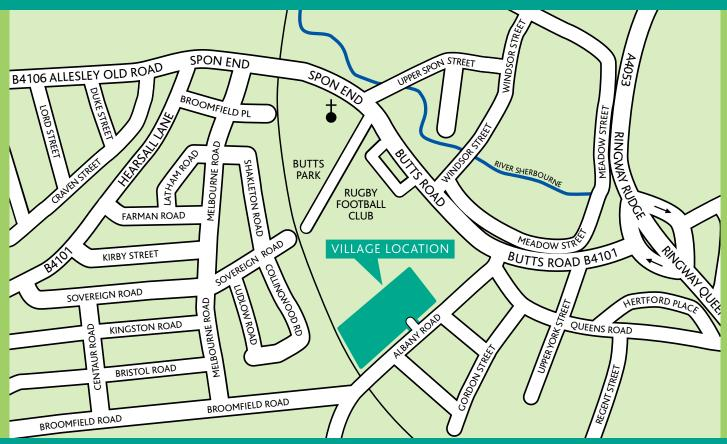








#### How to find the Village



Parking is available at the Marketing Suite. The Suite is fully accessible for wheelchair users.



🖄 An ExtraCare Village

Earlsdon Park Village, Albany Road, Coventry, West Midlands CV5 6JQ Tel: 0300 303 2333 Email: earlsdon.enquiries@extracare.org.uk Web: www.extracare.org.uk

> Other languages and appropriate formats can be provided on request. Please contact the Sales Team on 0300 303 2333

Homes & Communities Agency







The particulars are set out as a general outline for guidance only. The information in this leaflet does not in any way form part of a contract or warranty.

The ExtraCare Charitable Trust Registered Office: 7 Harry Weston Road, Binley Business Park, Binley, Coventry CV3 2SN. Registered Charity No. 327816 Registered in England and Wales No. 2205136